

Http://www.gigalight.com.cn

Optical Network Transceiver Innovator

GIGALIGHT liquid immersion SFP28 DAC GLS-PC250-XXC

Features

- ✓ Up to 25.78125 Gbps data rate
- ✓ Up to 5 meter transmission
- ✓ Hot-pluggable SFP 20PIN footprint
- ✓ Improved Pluggable Form Factor(IPF) compliant for enhanced EMI/EMC performance
- ✓ Compatible to SFP28 MSA
- ✓ Compatible to SFF-8402 and SFF-8432
- ✓ Power consumption <0.1 W
 </p>
- ✓ Temperature Range: 0~ 70 °C
- ✓ RoHS Compatible
- ✓ Special design for Liquid immersion

Applications

- √ 25GE Ethernet
- ✓ Liquid immersion environment


Product Description

SFP28 copper cables allow hardware manufactures to achieve high port density, configurability and utilization at a very low cost and reduced power budget.

The Gigalight Technologies GLS-PC250-XXC is a SFP28 DAC which specially reliable design to enable liquid immersion environment, it is filled with hot melt glue for a protective layer to prevent the liquid to contact the copper conductor, maintain the good signal integrity. Comparing with normal DAC, this product uses braided and shielding sleeve instead of traditional outer jacket, that can reduce the risk of cooling liquid dissolve the material of outer jacket to dirty the liquid cooling system.

Recommended Operating Conditions

Parameter	Symbol	Min	Typical	Max	Unit
Storage Ambient Temperature		-40		+85	${\mathbb C}$
Operating Case Temperature	Tc	0		+70	$^{\circ}$
Power Supply Voltage	V _{CC3}	3.14	3.3	3.47	V





Http://www.gigalight.com.cn		Optical Network Transceiver Innovator			
Power consumption				0.1	W
Data Rate Per Lane			25.78		Gb/s

High Speed Characteristics

Parameter	Symbol	Mi n	Typical	Max	Unit	Note
Differential Impedance(bulk cable)	Rin1,P- P	95	100	110	Ω	
Differential Impedance(cable termination)	Rin3,P- P	85	100	110	Ω	
Insertion loss	SDD21			22.4 8	dB	At 12.8906 GHz
Differential Return Loss	SDD11			See 1	dB	At 0.05 to 4.1 GHz
Differential Return Loss	SDD22			See 2	dB	At 4.1 to 19 GHz
Common-mode to common-mode	SCC11	2			dB	At 0.2 to 19 GHz
output return loss	SCC22				ub	
Differential to common-mode	SCD11			See 3	dB	At 0.01 to 12.89 GHz
return loss	SCD22			See 4	uБ	At 12.89 to 19 GHz
				10		At 0.01 to 12.89 GHz
Differential to common Mode Conversion Loss	SCD21			See 5	dB	At 12.89 to 15.7 GHz
				6.3		At 15.7 to 19 GHz
Channel Operating Margin	СОМ	3			dB	

Notes:

- 1. Reflection Coefficient given by equation SDD11(dB) < 16.5 2 × SQRT(f), with f in GHz
- 2. Reflection Coefficient given by equation SDD11(dB) < 10.66 14 × log10(f/5.5), with f in GHz
- 3. Reflection Coefficient given by equation SCD11(dB) < 22 (20/25.78)*f, with f in GHz
- 4. Reflection Coefficient given by equation SCD11(dB) < 15 (6/25.78)*f, with f in GHz
- 5. Reflection Coefficient given by equation SCD21(dB) < 27 (29/22)*f, with f in GHz
- 6. These parameter are guaranteed under normal environment, different liquid have own loss factor and dielectric constant to contribute the variance.

Pin Descriptions

Pin	Logic	Symbol	Name/Description	Notes
1		VeeT	Transmitter Ground	
2	LV-TTL-O	TX_Fault	N/A	1
3	LV-TTL-I	TX_DIS	Transmitter Disable	2

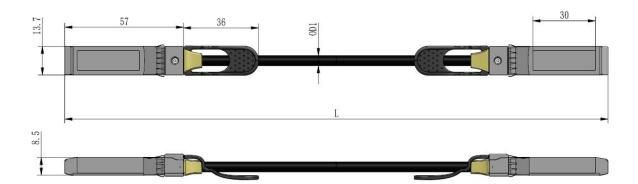


Н	ttp://www.gigalight.com.cn		Optical Network Transceiver Inn	ovator
4	LV-TTL-I/O	SDA	Tow Wire Serial Data	
5	LV-TTL-I	SCL	Tow Wire Serial Clock	
6		MOD_DEF0	Module present, connect to VeeT	
7	LV-TTL-I	RS0	N/A	1
8	LV-TTL-O	LOS	LOS of Signal	2
9	LV-TTL-I	RS1	N/A	1
10		VeeR	Reciever Ground	
11		VeeR	Reciever Ground	
12	CML-O	RD-	Reciever Data Inverted	
13	CML-O	RD+	Reciever Data Non-Inverted	
14		VeeR	Reciever Ground	
15		VccR	Reciever Supply 3.3V	
16		VccT	Transmitter Supply 3.3V	
17		VeeT	Transmitter Ground	
18	CML-I	TD+	Transmitter Data Non-Inverted	
19	CML_I	TD-	Transmitter Data Inverted	
20		VeeT	Transmitter Ground	

Note:

- 1. Signals not supported in SFP+ Copper pulled-down to VeeT with 30K ohms resistor
- 2. Passive cable assemblies do not support LOS and TX_DIS

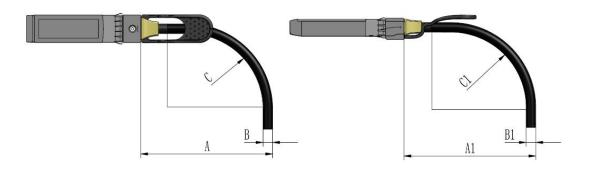
Mechanical Dimensions





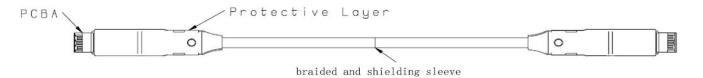
Http://www.gigalight.com.cn

Optical Network Transceiver Innovator



S	SFP Horizontal Direction				
CABLE GUAGE	DIAMETER"B"	MIN BEND RADIUS"C"	MIN BEND RADIUS"A"		
26AWG	5.6MM	28MM	38MM		

SFP Horizontal Direction				
CABLE GUAGE	DIAMETER"B1"	MIN BEND RADIUS"C1"	MIN BEND RADIUS"A1"	
26AWG	5.6MM	28MM	38MM	



Ordering information

Note: Diameter and distance can be customized.

Part Number	GLS-PC250-XXC				
Length (meter)	1	2	3	4	5
Wire gauge (AWG)	30	30	30/26	26	26

Example:

GLS-PC250-01C

GLS-PC250-03C

GLS-PC250-05C

Important Notice

Performance figures, data and any illustrative material provided in this data sheet are typical and must be specifically confirmed in writing by GIGALIGHT before they become applicable to any particular order or contract. In accordance with the GIGALIGHT policy of continuous improvement specifications may change without notice.

The publication of information in this data sheet does not imply freedom from patent or other protective



Http://www.gigalight.com.cn

Optical Network Transceiver Innovator

rights of GIGALIGHT or others. Further details are available from any GIGALIGHT sales representative.

sales@gigalight.com.cn
http://www.gigalight.com

Revision History

Revision	Date	Description
V0	Jan-4-2023	New release.
V1	Jun-26-2023	Update product description for liquid immersion more details; update Mechanical Dimensions