www.gigalight.com

Optical Interconnection Design Innovator

12G-SDI Optical Fiber Extender G-SDI-E-1*12G-Rx

Features

- ✓ SD,HD,3G,6G,12G input data rate detected Automatically
- ✓ Reachable distance:

80km(@3G SDI SFP Receiver),

20km(@12G SDI SFP Receiver)

- ✓ Transport 8k (uncompressed) signals up to 20km
- ✓ Each channel supports resolutions up to 2160p/60Hz
- ✓ Each channel individually reclocked
- ✓ Supported format:

SMPTE ST 2082-1 (11.88Gbps/s),

SMPTE ST 2081-1 (5.94Gbps/s),

SMPTE ST 424 (2.97Gbps/s),

SMPTE ST 292 (1.485Gbps/s),

SMPTE ST 259(360Mb/s), DVB-ASI(270Mb/s), MADI (125Mb/s)

✓ Co-axis cable equalizer embedded in the transmitter:

70m at 11.88Gb/s: <0.2UI output jitter

90m at 5.94Gb/s: <0.15UI output jitter

180m at 2.97Gb/s: <0.1UI output jitter

240m at 1.485Gb/s: <0.1UI output jitter

300m at 270Mb/s: <0.1UI output jitter

- ✓ CDR embedded in the receiver
- ✓ SDI signal connecting status indicated by LED.
- ✓ 5-12V DC power supply
- ✓ Operating case temperature range: -10 to +70°C (Power adapter not included)

Applications

- √ Live Broadcast
- √ 8K Screen
- √ 8K Camera
- ✓ Video Meeting
- ✓ Security Monitoring





19-Oct-22 Rev.1

1

Description

Optical Interconnection Design Innovator

12G-SDI fiber optical extender makes possible transmission of 12G SDI signals in long-distance, which are independent. The maximum transmission distances can reach 80km at 3G-SDI date rate and 20km at 12G-SDI data rate. Operating data rate is from 125Mbps to 11.88Gbps.Besides, MADI, DVB-ASI, SD-SDI, HD-SDI, 3G-SDI, 6G UHD-SDI formats are backward compatible.

One lanes of SDI signals are receiver independently.

With gigalight 12/6/3G SDI SFP transmitter, it extends one lanes of SDI signals.

Hardware Configuration

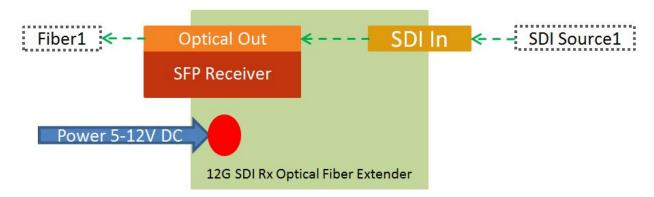


Figure 1. Block diagram

LED	Display Description	
POWER	Off	Power off
	Green	Power on
LOCK	Off	SDI OUT signal connecting NG
	Green	SDI OUT signal connecting OK

Absolute Maximum Ratings

Parameter	Symbol	Min	Max	Unit
Storage Temperature	Ts	-20	+105	°C
Power Supply Voltage	Vcc	5	26	V

19-Oct-22 Rev.1

www.gigalight.com

Optical Interconnection Design Innovator

Technical Specifications

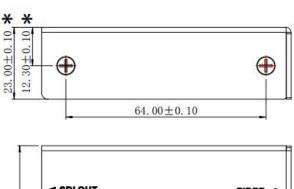
Parameter	Symbol	Min	Typical	Max	Unit
12G-SDI Optical fiber extender Operating Temperature	Tc	-10		70	°C
AC to DC Power adapter Operating Temperature	Тс	0		40	°C
Operating Humidity	1	5		85 non-condensing	%
Power Supply Voltage	Vcc	4.5	12	24	V
Power Supply current(without transceivers)	Icc(5V)		140	190	mA
Physical Dimensions 79.8(W)x57.6 (D) x23(H)		6 (D) x23(H)	mm		
Weight			80)	g


Optical and Electrical Characteristics

Main Frame			
BNC	Standard BNC, 75 Ohm		
Transmission rate	125 Mbps to11.88 Gbps		
Standard	SMPTE ST 2082-1, SMPTE ST 2081-1, SMPTE ST 424, SMPTE ST 292-1, SMPTE ST 259, DVB-ASI(270M),MADI(125M)		
	>15dB @1.5GHz		
RL	>10dB @3GHz		
KL	>7 dB @6GHz		
	>4 dB @12GHz		
Wavelength	1270nm/1290nm/1310nm/1330nm		
Jitter	< 2.0UI @10Hz		
	< 0.3UI @100KHz		
Output Swing	800mV (+/-10%)		
Overshoot	<10%		
Rise/fall time	<135ps @3G-SDI		
	<80ps @6G UHD-SDI		
	<45ps @12G UHD-SDI		

19-Oct-22 Rev.1 3

Mechanical Dimensions





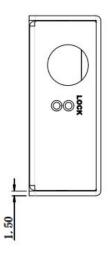




Figure 2. Mechanical Specifications

Ordering Information

Part Number	Product Description
G-SDI-E-1*12G-Rx	1 x 12G-SDI Receiver Optical Extender

Optional SFP optical transceivers of gigalight

Part Number	Product Description	
GHR-12G-xxCD(M)	Single Receiver, 12Gbps, 10/20km, 0°C ~ +70°C, With Digital Diagnostic Monitoring, Compatible without/with SFP MSA	
GHR-3G-xxCD(M) Single Receiver, 3Gbps, 2/20/40/80km, 0°C ~ +70°C, With Digital Diagnostic Monitoring, Compatible without/with SFP MSA		
GHR-3G-xxND(M) Single Receiver, 3Gbps, 2/20/40/80km,-20°C ~ +85°C, With Digital Diagnon Monitoring, Compatible without/with SFP MSA		

19-Oct-22 Rev.1

Optical Interconnection Design Innovator

Shenzhen Gigalight Technology Co., Ltd.

Note:

- 1 xx means different distances, including 2km 10km 20km 40km 80km.
- 2. SFP transceivers with dual transmitters and receivers are not suggested to use.

ACAUTION:

Use of controls or adjustment or performance of procedures other than those specified herein may result in hazardous radiation exposure.

Important Notice

Performance figures, data and any illustrative material provided in this data sheet are typical and must be specifically confirmed in writing by Gigalight before they become applicable to any particular order or contract. In accordance with the Gigalight policy of continuous improvement specifications may change without notice.

The publication of information in this data sheet does not imply freedom from patent or other protective rights of Gigalight or others. Further details are available from any Gigalight sales representative.

E-mail: sales@gigalight.com

Official Site: www.gigalight.com

Revision History

Revision	Date	Description
V0	25-Feb- 2022	Advance Release.
V1	19-Oct-2022	Change the adapter temperature range.

19-Oct-22 Rev.1 5